page 1

TOPAK[®]www.topakpower.com TP12400LFP lithium LiFePO₄ battery pack

TOPAK TP series lithium ion battery is a powerful LiFePO₄ battery product, has the highest capacity in a standard casing available on the market. The highly sophisticated and integrated BMS with very low self consumption, brings safety, functionality and ease of use together in a lightweight and robust casing. The batteries has been especially designed to provide energy for RV(Recreational Vehicles),Marine,Energy storage,etc. Bluetooth and LED indicators, LCD screen, self-heated functions could be optional.

Benefits of Lithium

- High capacity, low weight, Increased energy in given space ٠
- Fast charging
- High operational reliability
- Safest lithium technology
- ٠ Excellent long life times
- Built-in intelligent BMS to protect the battery pack at any time and prolong its service life
- Maintenance free •

Certifications and standards

a.Products

UL1642(cells) .

IEC62619

- FCC ٠
- UN38.3

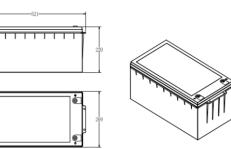
•

- **b.MS** certifications
- ISO9001
- ISO14001
- OHSAS 18001

Specifications

Nominal Characteristic		
Battery model		TP12400LFP
Nominal voltage		12.8V
Typical capacity		400Ah(25°C,0.2C)
Typical energy		5120Wh
Cells type/chemistry		Prismatic-LiFePO₄
Gravimetic Energy density		128Wh/Kg
Dimensions	Length Width Height	521mm 269mm 220mm
Reference Weight		40Kg
Case Material		ABS
Cycle life		>2000 cycles(100% DoD)
Electric Characristics		
Charge method		CC/CV
Charge voltage Range		14.3~14.6V
Max.continuous Discharge Current		150A
Max.continuous Charge Current		100A
Discharge Pulse Current (10 sec)		300A
End of Discharge Voltage		10V
Operation Environment		
Charge Temperature		0°C~55°C
Discharge Temperature		-20°C~60° C
Storage Temperature		-20℃~60℃
Protection Class		IP56









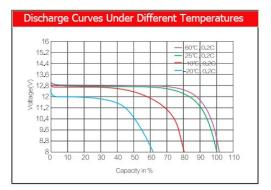


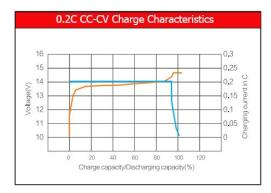
TP12400LFP

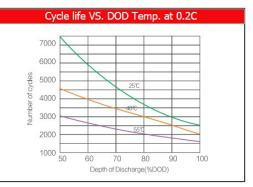
BMS specifications

ITEM	CONTENT	CRITERION
Voltage	Charging voltage Balance voltage	3.65V/cell 3.45V/cell
Current	Max continues charge current Max continues discharge current	100A 150A
Over charge Protection	Over charge detection voltage Over charge detection delay time Over charge release voltage	3.75±0.05V 1~3S 3.6±0.05V
Over discharge Protection	Over discharge detection voltage Over discharge detection delay time Over discharge release voltage	2.5±0.05V 1~3S 2.70±0.10V
Over current protection	Over discharge current protection Detection delay time1 Over charge current detection current Detection delay time	350A 50~150mS 140A 300~800mS
Short Circuit Protection	Short Circuit Protection Current Detection delay time Release condition	1400A,External short circuit 400uS Cut load and charging
Battery temperature	Over-temperature protection Release temperature	65±5℃ 50±5℃

Performance curve









UN38.3

PASSED rt Safety Certif

E

WUS

Shenzhen Topak Power Co.,LTD Address: No. 26, Vingfeng 1st Road, Dajingtou community, Dalang Town, Dongguan City,Guangdong Province. Tel:+86-0769-85637669 Email:sales15@topakpower.com

TOPAK reserves the right to change specifications or design without notice, please keep in touch with us for the latest information

40

UN3480

AIL

1.4